Leaf Confetti Screen

BY AKUSTUS DESIGNS





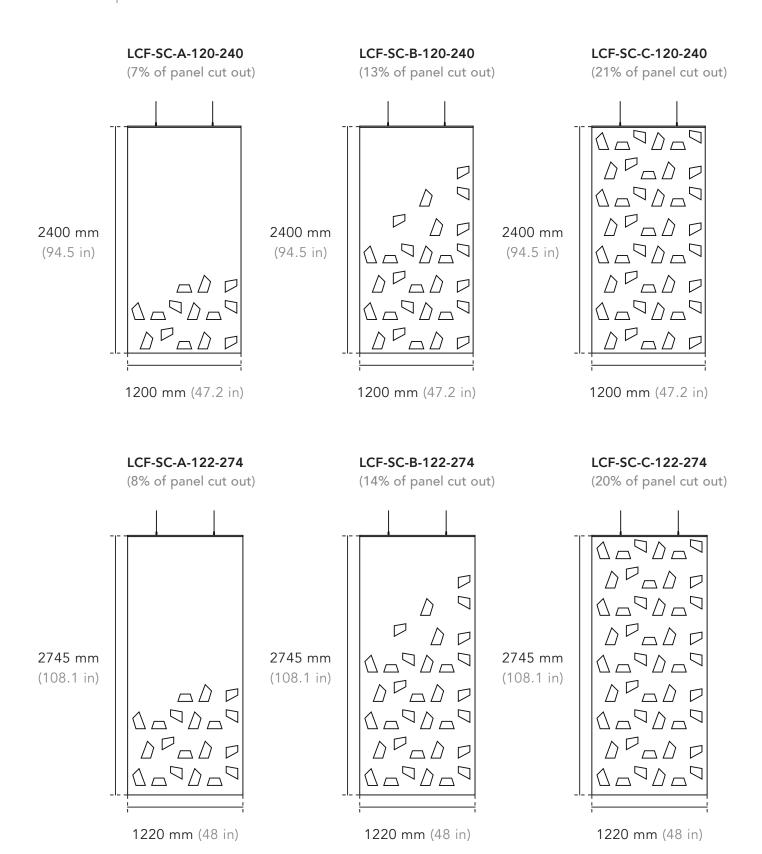
Falling leaves or drifting confetti? Why not both? Regardless of where you land, the **Leaf Confetti Screen**'s playful pattern is sure to delight. Suspend a few to divide up your space and foster concentration in coworking spaces or in university libraries.



Dimensions

Available Thicknesses: 12, 18, 24 mm (0.5, 0.7, 0.9 in)

* Custom shape and size available.



Product Data

Product Code	Width x Height	Thickness	Weight			
LCF-SC-A-120-240	1200 x 2400 mm	12, 18, 24 mm	6.7, 10.8, 13.4 kg			
7% cut	47.2 x 94.5 in	0.5, 0.7, 0.9 in	14.8, 23.8, 29.5 lb			
LCF-SC-A-122-274	1220 x 2745 mm	12, 24 mm	7.7, 15.4 kg 17, 34 lb			
8% cut	48 x 108.1 in	0.5, 0.9 in				
LCF-SC-B-120-240	1200 x 2400 mm	12, 18, 24 mm	6.2, 10, 12.5 kg			
13% cut	47.2 x 94.5 in	0.5, 0.7, 0.9 in	13.7, 22, 27.6 lb			
LCF-SC-B-122-274 14% cut	1220 x 2745 mm 48 x 108.1 in	12, 24 mm 0.5, 0.9 in	7.2, 14.4 kg 15.9, 31.7 lb			
LCF-SC-C-120-240	1200 x 2400 mm	12, 18, 24 mm	5.7, 9.1, 11.4 kg			
21% cut	47.2 x 94.5 in	0.5, 0.7, 0.9 in	12.6, 20.1, 25.1 lb			
LCF-SC-C-122-274	1220 x 2745 mm	12, 24 mm 0.5, 0.9 in	6.7, 13.3 kg			
20% cut	48 x 108.1 in		14.8, 29.3 lb			

Specifications

Product Name Leaf Confetti Screen

Composition 100% polyester fibre

Edge Detail Square edge

• ASTM E84 Class A

• CAN/ULC-S102.2-10

VOC Emissions CDPH (CA 01350)

Antimicrobial Testing Mould & mildew resistant

Sustainability • 100% recyclable

LBC Red List free

Contributes to LEED certification

• Free of toxic substances and of

off-gassing

• Made with ~60% recycled content

from plastic water bottles

How to Specify

Product Name & Code

Dimensions

Colour

• Installation Method

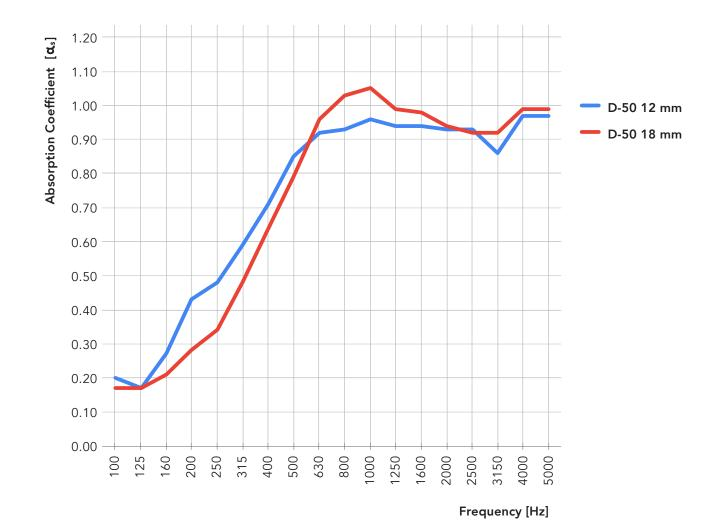
Colour & Texture Variations

The felting and dyeing process that forms the material contributes to its unique texture but also to variations in texture and colour from panel to panel. Products will be provided within an acceptable range of variation.



Acoustic Properties

The following values reflect the acoustic properties of the product as tested in accordance with ASTM C423-09a using Type D-50 mounting.

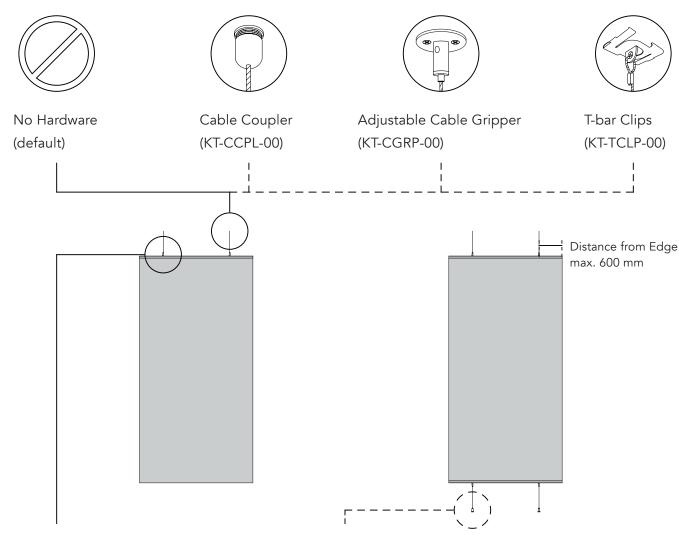


	NRC	SAA	200	250	315	400	500	630	800	1000	1250	1600	2000	2500
D-50 12 mm	0.80	0.80	0.43	0.48	0.59	0.71	0.85	0.92	0.93	0.96	0.94	0.94	0.93	0.93
D-50 18 mm	0.80	0.78	0.28	0.34	0.48	0.64	0.79	0.96	1.03	1.05	0.99	0.98	0.94	0.92

Installation - Aluminum Trim Kit (KT-TRIM-00)

Specify optional ceiling and accessory hardware at the time of ordering.

Ceiling Hardware Options



Product Hardware



Aluminum Trim with
Adjustable Cable Gripper

- Clear anodized finish (matte black available)
- Suspension point premounted but can be repositioned on site

Accessory Hardware Option



Floor Mounted Cable Gripper (HW-FGRP-00)

Installation - Sliding Track Kit (KT-SLID-00)

Specify optional accessory hardware at the time of ordering.

Single Row



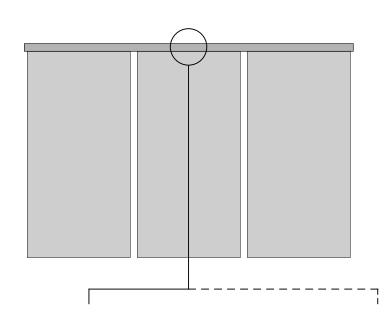



Multiple Rows

Track Layout



• May be layered in as many rows as desired





Product Hardware



Sliding Track

- Mill finish
- Must be mounted to flat, stable & sturdy surface (install blocking if needed)
- Adds 54-60 mm to the panel height

Accessory Hardware Option



Track Fascia (HW-FASC-00)

- Clear anodized finish
- Hides the internals of the track system
- Clips into place

* 12/24 mm only

Black

SP 13

SP 03

Yam

SP 28

Olive *

SP 88

SP 74

Navy

SP 01

Product Care

Handling & Storage

Handle products with care so as to avoid folding the polyester felt, chipping its edges or indenting its faces. Store products in their original containers in a well-ventilated area until the intended application environment is ready for installation. Allow products to acclimatize to environmental conditions. Lay them flat on their faces; do not stand them on their edges. Protect from moisture, heat, direct sunlight and the elements.

Maintenance

Lightly brush or gently vacuum to remove dust from polyester felt. Clean with warm water and mild, non-toxic soap to remove spills. Test solution on an inconspicuous spot before applying to more visible areas. Blot with a dry cloth after applying the solution to avoid saturating the material. Avoid applying too much pressure when cleaning the products.

Warranty

AKUSTUS warrants the construction and finish of all our products to be free from defects in material and workmanship for a period of 1 year from the date of purchase.

Colours

Ivory

SP 77

Castlerock *

SP 80

Mustard *

SP 87

Ocean Green *

SP 86

Lagoon *

SP 84







Beige SP 04



Blush Pink SP 81



Sunflower SP 05



Forest Green **SP 17**



Aquamarine SP 73



Dark Turquoise SP 71



Cool Grey SP 36

Pumice

SP 11

Sandstone

SP 12

Plum

SP 72



Taupe Grey * SP 90



Red SP 08



Azure *

SP 85

Chartreuse Moss * SP 43 SP 89



Deep Sea Blue * Desert Sage SP 78 SP 83





Mid Grey SP 37



Warm Grey SP 76





Orange SP 46



Peacock * SP 82



SP 25

Pale Teal Krypton SP 30



Sky Blue



Midnight Blue SP 19



Purple SP 50

2024.04